SIEMENS

Data sheet 3RT2016-2AN21



power contactor, AC-3e/AC-3, 9 A, 4 kW / 400 V, 3-pole, 220 V AC, 50/60 Hz, auxiliary contacts: 1 NO, spring-loaded terminal, size: S00 $\,$

product brand name	SIRIUS
product designation	Power contactor
product type designation	3RT2
General technical data	
size of contactor	S00
product extension	
 function module for communication 	No
auxiliary switch	Yes
power loss [W] for rated value of the current	
 at AC in hot operating state 	0.9 W
 at AC in hot operating state per pole 	0.3 W
without load current share typical	1.1 W
type of calculation of power loss depending on pole	quadratic
insulation voltage	
 of main circuit with degree of pollution 3 rated value 	690 V
of auxiliary circuit with degree of pollution 3 rated value	690 V
surge voltage resistance	
of main circuit rated value	6 kV
of auxiliary circuit rated value	6 kV
maximum permissible voltage for protective separation between coil and main contacts according to EN 60947-1	400 V
shock resistance at rectangular impulse	
• at AC	6,7g / 5 ms, 4,2g / 10 ms
shock resistance with sine pulse	
• at AC	10,5g / 5 ms, 6,6g / 10 ms
mechanical service life (operating cycles)	
of contactor typical	30 000 000
 of the contactor with added electronically optimized auxiliary switch block typical 	5 000 000
 of the contactor with added auxiliary switch block typical 	10 000 000
reference code according to IEC 81346-2	Q
Substance Prohibitance (Date)	10/01/2009
Weight	0.252 kg
Ambient conditions	
installation altitude at height above sea level maximum	2 000 m
ambient temperature	
during operation	-25 +60 °C
during storage	-55 +80 °C
relative humidity minimum	10 %
relative humidity at 55 °C according to IEC 60068-2-30 maximum	95 %

Environmental footprint	
Environmental Product Declaration(EPD)	Yes
global warming potential [CO2 eq] total	39.6 kg
global warming potential [CO2 eq] during manufacturing	1.18 kg
global warming potential [CO2 eq] during operation	38.5 kg
global warming potential [CO2 eq] after end of life	-0.155 kg
Main circuit	on too hig
number of poles for main current circuit	3
number of NO contacts for main contacts	3
operating voltage	
at AC-3 rated value maximum	690 V
at AC-3e rated value maximum	690 V
operational current	
 at AC-1 at 400 V at ambient temperature 40 °C rated value at AC-1 	22 A
— up to 690 V at ambient temperature 40 °C rated value	22 A
— up to 690 V at ambient temperature 60 $^{\circ}\text{C}$ rated value	20 A
• at AC-3	
— at 400 V rated value	9 A
— at 500 V rated value	7.7 A
— at 690 V rated value	6.7 A
• at AC-3e	
— at 400 V rated value	9 A
— at 500 V rated value	7.7 A
— at 690 V rated value	6.7 A
at AC-4 at 400 V rated value at AC Facus to 600 V rated value	8.5 A 19.4 A
at AC-5a up to 690 V rated valueat AC-5b up to 400 V rated value	7.4 A
• at AC-6a	1.T A
— up to 230 V for current peak value n=20 rated value	5.3 A
— up to 400 V for current peak value n=20 rated value	5.3 A
— up to 500 V for current peak value n=20 rated value	5.3 A
— up to 690 V for current peak value n=20 rated value	5 A
• at AC-6a	
— up to 230 V for current peak value n=30 rated value	3.5 A
— up to 400 V for current peak value n=30 rated value	3.5 A
— up to 500 V for current peak value n=30 rated value	3.6 A
— up to 690 V for current peak value n=30 rated value	3.3 A
minimum cross-section in main circuit at maximum AC-1 rated value	4 mm²
operational current for approx. 200000 operating cycles at AC-4	
at 400 V rated value	4.1 A
at 690 V rated value	3.3 A
operational current	
at 1 current path at DC-1 at 24 V rated value.	20 A
— at 24 V rated value — at 60 V rated value	20 A 20 A
— at 100 V rated value — at 110 V rated value	2.1 A
— at 220 V rated value	0.8 A
— at 440 V rated value	0.6 A
— at 600 V rated value	0.6 A
with 2 current paths in series at DC-1	
— at 24 V rated value	20 A
— at 60 V rated value	20 A
— at 110 V rated value	12 A
— at 220 V rated value	1.6 A
— at 440 V rated value	0.8 A
— at 600 V rated value	0.7 A

	 with 3 current paths in series at DC-1 	
at 10 V rated value 20 A 20	·	20 A
at 110 V rated value 20 A at 220 V rated value 13 A at 600 V rated value 15 A at 400 V rated value 15 A at 600 V rated value 16 A at 10 U rated value 20 A at 10 V rated value 20 A at 10 V rated value 20 A at 110 V rated value 0.15 A at 110 V rated value 0.15 A at 110 V rated value 5 A at 110 V rated value 5 A at 110 V rated value 5 A at 24 V rated value 5 A at 110 V rated value 5 A at 10 V rated value 20 A at 80 V rated value 20 A at 110 V rated value 20 A at 24 V rated value 20 A at 24 V rated value 20 A at 20 V rated value 20 A at 200 V rated value 20 A at 200 V rated value 1.5 A at 220 V rated value 1.5 A at 220 V rated value 0.2 A at 600 V rated value 0.2 A at 600 V rated value 22 kW at 600 V rated value 4 kW at 600 V rated value 4 kW at 600 V rated value 5.5 kW at 400 V rated value 5.5 kW at 400 V rated value 5.5 kW at 400 V rated value 5.5 kW at 600 V rated value 4 kW at 600 V rated value 5.5 kW at 600 V rated value 5.5 kW at 600 V rated value 4 kW at 600 V rated value 4 kW at 600 V rated value 5.5 kW at 600 V rated value 4 kW at 600 V rated value 5.5 kW at 600 V rated value 6.5 kW		
at 220 V rated value 1.3 A 1.3 A 1.4 at 440 V rated value 1.5 A		
at 440 V rated value		
at 1 current path at DC-3 at DC-5 at 24 V rated value at 60 V rated value at 60 V rated value at 110 V rated value at 20 A at 1110 V rated value at 24 V rated value at 110 V rated value at 124 V rated value at 124 V rated value at 125 V rated value at 110 V rated value at 120 V rated value at 120 V rated value at 120 V rated value at 140 V rated value at 15 A at 440 V rated value at 15 A at 420 V rated value at 160 V rated value at 22 kW at 400 V rated value at 500 V rated value at 690 V rated value 4 kW at 63-3 at 230 V rated value 4 kW at 63-3 at 690 V rated value 4 kW at 600 V rated value 2 kW at 600 V rated value and at 600 v rated value at 600 V rated value at 600 V rated value and at 600 v rated value 4 kW		
• at 1 current path at DC-3 at DC-5 — at 24 V rated value		
at 24 V rated value		1 A
- at 60 V rated value	·	
■ with 2 current paths in series at DC-3 at DC-5 ■ at 24 V rated value		
• with 2 current paths in series at DC-3 at DC-5 — at 24 V rated value — at 60 V rated value — at 110 V rated value — 35 A • with 3 current paths in series at DC-3 at DC-5 — at 24 V rated value — 20 A — at 60 V rated value — 20 A — at 110 V rated value — 20 A — at 220 V rated value — 20 A — at 440 V rated value — 20 A — at 440 V rated value — 20 A — at 4600 V rated value — 22 A operating power • at AC-2 at 400 V rated value — 4 kW • at AC-3 — at 230 V rated value — 3 t 500 V rated value — 4 kW — at 690 V rated value — 4 kW • at AC-3e — at 230 V rated value — 4 kW — at 690 V rated value — 5.5 kW • at AC-3e — at 230 V rated value — 4 kW • at 400 V rated value — 5.5 kW • at AC-3e — at 230 V rated value — 4 t 400 V rated value — 5.5 kW • at AC-3e — at 290 V rated value — 4 t 400 V rated value — 5.5 kW • at 400 V rated value — 4 t 500 V rated value — 5.5 kW operating power for approx. 200000 operating cycles at AC-4 • at 400 V rated value • at 690 V rated		
at 24 V rated value		U.15 A
at 60 V rated value	•	00.4
- at 110 V rated value • with 3 current paths in series at DC-3 at DC-5 - at 24 V rated value - at 60 V rated value 20 A - at 110 V rated value 20 A - at 110 V rated value 20 A - at 220 V rated value 20 A - at 220 V rated value 20 A - at 440 V rated value 0.2 A - pat 460 V rated value 20 A - at 460 V rated value 20 A - at 460 V rated value 20 A - at 230 V rated value 20 A operating power • at AC-2 at 400 V rated value 4 kW • at AC-3 - at 230 V rated value - at 400 V rated value 4 kW - at 690 V rated value 5.5 kW • at AC-3e - at 230 V rated value - at 400 V rated value 4 kW - at 500 V rated value 5.5 kW • at AC-3e - at 230 V rated value 4 kW - at 690 V rated value 5.5 kW • at AC-3e - at 290 V rated value 2 kW - at 690 V rated value 2 kW • at 690 V rated value 2 kW • at 400 V rated value 2 kW • at 400 V rated value 3 kW • at 400 V rated value 2 kW • at 400 V rated value 3 kW • at 500 V rated value • at 500 V rated value 3 kW • at 500 V rated value • at 500 V rated value • at 500 V rated value 3 kW • at 500 V rated value 3 kW • at 500 V rated value • at 500 V rated value • at 500 V rated value • at 600 V rated value 4 kW		
• with 3 current paths in series at DC-3 at DC-5 — at 24 V rated value 20 A — at 60 V rated value 20 A — at 1110 V rated value 20 A — at 220 V rated value 1.5 A — at 440 V rated value 0.2 A — at 600 V rated value 0.2 A operating power • at AC-2 at 400 V rated value 4 kW • at AC-3 — at 230 V rated value 4 kW — at 400 V rated value 4 kW — at 690 V rated value 5.5 kW • at AC-3e — at 230 V rated value 4 kW — at 690 V rated value 5.5 kW • at AC-3e — at 230 V rated value 4 kW — at 400 V rated value 5.5 kW • at AC-3e — at 230 V rated value 5.5 kW • at AC-3e — at 230 V rated value 5.5 kW operating power for approx. 200000 operating cycles at AC-4 • at 400 V rated value 2 kW • at 690 V rated value 2.5 kW operating apparent power at AC-6a • up to 230 V for current peak value n=20 rated value 2 kVA • up to 400 V for current peak value n=20 rated value 3.6 kVA • up to 500 V for current peak value n=20 rated value 4.6 kVA		
at 24 V rated value 20 A at 60 V rated value 20 A at 110 V rated value 20 A at 1220 V rated value 1.5 A at 2440 V rated value 0.2 A at 600 V rated value 0.2 A operating power • at AC-3 at 230 V rated value 4 kW at 400 V rated value 4 kW at 500 V rated value 4 kW at 690 V rated value 5.5 kW • at AC-3e at 230 V rated value 4 kW at 690 V rated value 5.5 kW • at AC-3e at 230 V rated value 4 kW at 500 V rated value 5.5 kW • at AC-3e at 230 V rated value 5.5 kW • at 400 V rated value 5.5 kW operating power for approx. 200000 operating cycles at AC-4 • at 400 V rated value 2 kW • at 690 V rated value 2.5 kW operating apparent power at AC-6a • up to 230 V for current peak value n=20 rated value 5.6 kVA • up to 400 V for current peak value n=20 rated value 3.6 kVA • up to 500 V for current peak value n=20 rated value 4.6 kVA		0.35 A
at 60 V rated value 20 A at 110 V rated value 20 A at 120 V rated value 1.5 A at 440 V rated value 0.2 A at 600 V rated value 0.2 A at 600 V rated value 0.2 A operating power • at AC-2 at 400 V rated value 4 kW • at AC-3 at 230 V rated value 2.2 kW at 400 V rated value 4 kW at 500 V rated value 4 kW at 690 V rated value 5.5 kW • at AC-3e at 230 V rated value 5.5 kW • at AC-3e at 230 V rated value 5.5 kW • at AC-3e at 230 V rated value 5.5 kW • at AC-3e at 230 V rated value 5.5 kW • at AC-3e at 260 V rated value 5.5 kW • at 400 V rated value 5.5 kW operating power for approx. 200000 operating cycles at AC-4 • at 400 V rated value 2.5 kW operating apparent power at AC-6a • up to 230 V for current peak value n=20 rated value 2.6 kVA • up to 400 V for current peak value n=20 rated value 3.6 kVA • up to 500 V for current peak value n=20 rated value 4.6 kVA	·	
- at 110 V rated value 20 A - at 220 V rated value 1.5 A - at 440 V rated value 0.2 A - at 600 V rated value 0.2 A operating power • at AC-2 at 400 V rated value 4 kW • at AC-3 - at 230 V rated value 2.2 kW - at 400 V rated value 4 kW - at 500 V rated value 4 kW - at 500 V rated value 5.5 kW • at AC-3e - at 230 V rated value 5.5 kW • at AC-3e - at 230 V rated value 4 kW - at 500 V rated value 5.5 kW • at AC-3e - at 230 V rated value 5.5 kW • at 400 V rated value 4 kW - at 690 V rated value 5.5 kW operating power for approx. 200000 operating cycles at AC-4 • at 400 V rated value 5.5 kW operating power for approx. 200000 operating cycles at AC-4 • at 400 V rated value 2.5 kW operating apparent power at AC-6a • up to 230 V for current peak value n=20 rated value 5.6 kVA • up to 400 V for current peak value n=20 rated value 3.6 kVA • up to 500 V for current peak value n=20 rated value 4.6 kVA		
operating power		
 at AC-2 at 400 V rated value at AC-3 at 230 V rated value at 400 V rated value at 500 V rated value at 690 V rated value at AC-3e at 230 V rated value at AC-3e at 230 V rated value at AC-3e at 400 V rated value at 500 V rated value at 690 V rated value at 700 V rated value 		0.2 A
• at AC-3 — at 230 V rated value — at 400 V rated value — at 500 V rated value — at 690 V rated value • at AC-3e — at 230 V rated value • at AC-3e — at 230 V rated value — at 400 V rated value — at 400 V rated value — at 500 V rated value — at 500 V rated value — at 690 V rated value — at 690 V rated value — at 690 V rated value • at 690 V rated value • at 400 V rated value • at 690 V rated value • at 69		
- at 230 V rated value 2.2 kW - at 400 V rated value 4 kW - at 500 V rated value 5.5 kW • at AC-3e - at 230 V rated value 2.2 kW - at 400 V rated value 4 kW - at 500 V rated value 5.5 kW • at AC-3e - at 230 V rated value 4 kW - at 500 V rated value 5.5 kW operating power for approx. 200000 operating cycles at AC-4 • at 400 V rated value 2 kW • at 690 V rated value 2.5 kW operating apparent power at AC-6a • up to 230 V for current peak value n=20 rated value 3.6 kVA • up to 500 V for current peak value n=20 rated value 4.6 kVA		4 kW
- at 400 V rated value 4 kW - at 500 V rated value 5.5 kW ■ at AC-3e - at 230 V rated value 2.2 kW - at 400 V rated value 4 kW - at 500 V rated value 5.5 kW ■ at 500 V rated value 5.5 kW ■ at 500 V rated value 5.5 kW □ at 690 V rated value 5.5 kW operating power for approx. 200000 operating cycles at AC-4 ■ at 400 V rated value 2 kW ■ at 690 V rated value 2.5 kW operating apparent power at AC-6a ■ up to 230 V for current peak value n=20 rated value 2 kVA ■ up to 400 V for current peak value n=20 rated value 3.6 kVA ■ up to 500 V for current peak value n=20 rated value 4.6 kVA	• at AC-3	
- at 500 V rated value 4 kW - at 690 V rated value 5.5 kW • at AC-3e - at 230 V rated value 2.2 kW - at 400 V rated value 4 kW - at 500 V rated value 5.5 kW operating power for approx. 200000 operating cycles at AC-4 • at 400 V rated value 2 kW • at 690 V rated value 2.5 kW operating apparent power at AC-6a • up to 230 V for current peak value n=20 rated value 3.6 kVA • up to 500 V for current peak value n=20 rated value 4.6 kVA		
- at 690 V rated value • at AC-3e - at 230 V rated value - at 400 V rated value - at 500 V rated value - at 690 V rated value - at 690 V rated value • at 400 V rated value • at 400 V rated value • at 400 V rated value • at 690 V rated value • at 690 V rated value 2 kW • at 690 V rated value 3.6 kVA • up to 230 V for current peak value n=20 rated value • up to 500 V for current peak value n=20 rated value 4.6 kVA	— at 400 V rated value	4 kW
at AC-3e — at 230 V rated value — at 400 V rated value — at 500 V rated value — at 690 V rated value — at 690 V rated value operating power for approx. 200000 operating cycles at AC-4 at 400 V rated value at 690 V rated value at 690 V rated value 2 kW operating apparent power at AC-6a up to 230 V for current peak value n=20 rated value aup to 400 V for current peak value n=20 rated value up to 500 V for current peak value n=20 rated value 4.6 kVA	— at 500 V rated value	4 kW
- at 230 V rated value - at 400 V rated value - at 500 V rated value - at 690 V rated value 5.5 kW operating power for approx. 200000 operating cycles at AC-4 • at 400 V rated value • at 690 V rated value 2 kW operating apparent power at AC-6a • up to 230 V for current peak value n=20 rated value • up to 500 V for current peak value n=20 rated value • up to 500 V for current peak value n=20 rated value 4.6 kVA		5.5 kW
- at 400 V rated value 4 kW - at 500 V rated value 5.5 kW operating power for approx. 200000 operating cycles at AC- 4 • at 400 V rated value 2 kW • at 690 V rated value 2.5 kW operating apparent power at AC-6a • up to 230 V for current peak value n=20 rated value 2 kVA • up to 500 V for current peak value n=20 rated value 3.6 kVA • up to 500 V for current peak value n=20 rated value 4.6 kVA	• at AC-3e	
- at 500 V rated value - at 690 V rated value operating power for approx. 200000 operating cycles at AC- at 400 V rated value at 690 V rated value at 690 V rated value at 690 V rated value 2 kW operating apparent power at AC-6a aup to 230 V for current peak value n=20 rated value aup to 400 V for current peak value n=20 rated value aup to 500 V for current peak value n=20 rated value 4.6 kVA	— at 230 V rated value	2.2 kW
— at 690 V rated value operating power for approx. 200000 operating cycles at AC- • at 400 V rated value • at 690 V rated value 2 kW operating apparent power at AC-6a • up to 230 V for current peak value n=20 rated value • up to 400 V for current peak value n=20 rated value • up to 500 V for current peak value n=20 rated value 4.6 kVA	— at 400 V rated value	4 kW
operating power for approx. 200000 operating cycles at AC- 4 • at 400 V rated value • at 690 V rated value 2 kW operating apparent power at AC-6a • up to 230 V for current peak value n=20 rated value • up to 400 V for current peak value n=20 rated value • up to 500 V for current peak value n=20 rated value 4.6 kVA	— at 500 V rated value	4 kW
• at 400 V rated value 2 kW • at 690 V rated value 2.5 kW operating apparent power at AC-6a • up to 230 V for current peak value n=20 rated value 2 kVA • up to 400 V for current peak value n=20 rated value 3.6 kVA • up to 500 V for current peak value n=20 rated value 4.6 kVA	— at 690 V rated value	5.5 kW
 at 400 V rated value at 690 V rated value 2.5 kW Operating apparent power at AC-6a up to 230 V for current peak value n=20 rated value up to 400 V for current peak value n=20 rated value up to 500 V for current peak value n=20 rated value 4.6 kVA 		
at 690 V rated value operating apparent power at AC-6a up to 230 V for current peak value n=20 rated value up to 400 V for current peak value n=20 rated value up to 500 V for current peak value n=20 rated value 4.6 kVA		2 kW
operating apparent power at AC-6a • up to 230 V for current peak value n=20 rated value • up to 400 V for current peak value n=20 rated value • up to 500 V for current peak value n=20 rated value 4.6 kVA		
 up to 230 V for current peak value n=20 rated value up to 400 V for current peak value n=20 rated value up to 500 V for current peak value n=20 rated value 4.6 kVA 		
 up to 400 V for current peak value n=20 rated value up to 500 V for current peak value n=20 rated value 4.6 kVA 		2 kVA
• up to 500 V for current peak value n=20 rated value 4.6 kVA	·	
	· ·	
operating apparent power at AC-6a		
• up to 230 V for current peak value n=30 rated value 1.3 kVA		1.3 kVA
• up to 400 V for current peak value n=30 rated value 2.4 kVA	·	
• up to 500 V for current peak value n=30 rated value 3.1 kVA	·	
• up to 690 V for current peak value n=30 rated value 4 kVA	· ·	
short-time withstand current in cold operating state up to		
40 °C		
• limited to 1 s switching at zero current maximum 155 A; Use minimum cross-section acc. to AC-1 rated value	 limited to 1 s switching at zero current maximum 	155 A; Use minimum cross-section acc. to AC-1 rated value
• limited to 5 s switching at zero current maximum 111 A; Use minimum cross-section acc. to AC-1 rated value	 limited to 5 s switching at zero current maximum 	111 A; Use minimum cross-section acc. to AC-1 rated value
• limited to 10 s switching at zero current maximum 86 A; Use minimum cross-section acc. to AC-1 rated value	 limited to 10 s switching at zero current maximum 	86 A; Use minimum cross-section acc. to AC-1 rated value
• limited to 30 s switching at zero current maximum 66 A; Use minimum cross-section acc. to AC-1 rated value	 limited to 30 s switching at zero current maximum 	66 A; Use minimum cross-section acc. to AC-1 rated value
• limited to 60 s switching at zero current maximum 55 A; Use minimum cross-section acc. to AC-1 rated value	 limited to 60 s switching at zero current maximum 	55 A; Use minimum cross-section acc. to AC-1 rated value
no-load switching frequency	no-load switching frequency	
• at AC 10 000 1/h	• at AC	10 000 1/h
operating frequency	operating frequency	
• at AC-1 maximum 1 000 1/h	• at AC-1 maximum	1 000 1/h
• at AC-2 maximum 750 1/h	• at AC-2 maximum	750 1/h
• at AC-3 maximum 750 1/h	■ at AC-3 maximum	750 1/h

a at AC 2a mayim:	750 4/h
at AC-3e maximum	750 1/h
• at AC-4 maximum	250 1/h
Control circuit/ Control	
type of voltage of the control supply voltage	AC
control supply voltage at AC	
at 50 Hz rated value	220 V
at 60 Hz rated value	220 V
operating range factor control supply voltage rated value of magnet coil at AC	
● at 50 Hz	0.8 1.1
● at 60 Hz	0.85 1.1
apparent pick-up power of magnet coil at AC	
● at 50 Hz	27 VA
● at 60 Hz	24.3 VA
inductive power factor with closing power of the coil	
● at 50 Hz	0.8
• at 60 Hz	0.75
apparent holding power of magnet coil at AC	
• at 50 Hz	4.2 VA
● at 60 Hz	3.3 VA
inductive power factor with the holding power of the coil	
• at 50 Hz	0.25
• at 60 Hz	0.25
closing delay	
• at AC	9 35 ms
opening delay	
• at AC	4 15 ms
arcing time	10 15 ms
control version of the switch operating mechanism	Standard A1 - A2
Auxiliary circuit	
number of NO contacts for auxiliary contacts instantaneous contact	1
operational current at AC-12 maximum	10 A
operational current at AC-15	
at 230 V rated value	10 A
at 400 V rated value	3 A
at 500 V rated value	2 A
at 690 V rated value	1 A
operational current at DC-12	
• at 24 V rated value	10 A
• at 48 V rated value	6 A
at 60 V rated value	6 A
at 110 V rated value	3 A
at 125 V rated value	2 A
at 220 V rated value	1 A
at 600 V rated value	0.15 A
operational current at DC-13	
at 24 V rated value	10 A
at 48 V rated value	2 A
at 60 V rated value	2 A
at 110 V rated value	1 A
at 125 V rated value	0.9 A
at 220 V rated value	0.3 A
at 600 V rated value	0.1 A
contact reliability of auxiliary contacts	1 faulty switching per 100 million (17 V, 1 mA)
UL/CSA ratings	
full-load current (FLA) for 3-phase AC motor	7.6.4
at 480 V rated value at 600 V rated value	7.6 A
at 600 V rated value Violed machanical parformance [hp]	9 A
yielded mechanical performance [hp]	
 for single-phase AC motor 	

— at 110/120 V rated value	0.33 hp
— at 230 V rated value	1 hp
• for 3-phase AC motor	
— at 200/208 V rated value	2 hp
— at 220/230 V rated value	3 hp
 — at 460/480 V rated value 	5 hp
— at 575/600 V rated value	7.5 hp
contact rating of auxiliary contacts according to UL	A600 / Q600
Short-circuit protection	
design of the miniature circuit breaker for short-circuit protection of the auxiliary circuit up to 230 V	C characteristic: 10 A; 0.4 kA
design of the fuse link	
 for short-circuit protection of the main circuit 	
 — with type of coordination 1 required 	gG: 35A (690V,100kA), aM: 20A (690V,100kA), BS88: 35A (415V,80kA)
 — with type of assignment 2 required 	gG: 20A (690V,100kA), aM: 16A (690V, 100kA), BS88: 20A (415V, 80kA)
for short-circuit protection of the auxiliary switch required	gG: 10 A (500 V, 1 kA)
Installation/ mounting/ dimensions	
mounting position	+/-180° rotation possible on vertical mounting surface; can be tilted forward and backward by +/- 22.5° on vertical mounting surface
fastening method side-by-side mounting	Yes
fastening method	screw and snap-on mounting onto 35 mm DIN rail according to DIN EN 60715
height	70 mm
width	45 mm
depth	73 mm
required spacing	
 with side-by-side mounting 	
— forwards	10 mm
— upwards	10 mm
— downwards	10 mm
— at the side	0 mm
for grounded parts	
— forwards	10 mm
— upwards	10 mm
— at the side	6 mm
— downwards	10 mm
for live parts	
— forwards	10 mm
— upwards	10 mm
— downwards	10 mm
— at the side	6 mm
Connections/ Terminals	
type of electrical connection	
for main current circuit	spring-loaded terminals
for auxiliary and control circuit	spring-loaded terminals
at contactor for auxiliary contacts	Spring-type terminals
• of magnet coil	Spring-type terminals
type of connectable conductor cross-sections	
for main contacts	
— solid	2x (0.5 4 mm²)
— solid or stranded	2x (0,5 4 mm²)
— finely stranded with core end processing	2x (0.5 2.5 mm²)
— finely stranded without core end processing	2x (0.5 2.5 mm²)
for AWG cables for main contacts	2x (20 12)
connectable conductor cross-section for main contacts	
• solid	0.5 4 mm²
stranded	0.5 4 mm²
finely stranded with core end processing	0.5 2.5 mm ²
finely stranded without core end processing	0.5 2.5 mm ²
connectable conductor cross-section for auxiliary contacts	
solid or stranded	0.5 4 mm²
finely stranded with core end processing	0.5 2.5 mm ²
Salandes that ours one processing	5.5 0

finely stranded without core end processing	0.5 2.5 mm²
type of connectable conductor cross-sections	
 for auxiliary contacts 	
— solid or stranded	2x (0,5 4 mm²)
 finely stranded with core end processing 	2x (0.5 2.5 mm²)
 finely stranded without core end processing 	2x (0.5 2.5 mm²)
 for AWG cables for auxiliary contacts 	2x (20 12)
AWG number as coded connectable conductor cross section	
• for main contacts	20 12
for auxiliary contacts	20 12
Safety related data	
product function	
 mirror contact according to IEC 60947-4-1 	Yes; with 3RH29
 positively driven operation according to IEC 60947-5-1 	No
suitable for safety function	Yes
suitability for use safety-related switching OFF	Yes
service life maximum	20 a
test wear-related service life necessary	Yes
proportion of dangerous failures	
 with low demand rate according to SN 31920 	40 %
 with high demand rate according to SN 31920 	73 %
B10 value with high demand rate according to SN 31920	1 000 000
failure rate [FIT] with low demand rate according to SN 31920	100 FIT
ISO 13849	
device type according to ISO 13849-1	3
overdimensioning according to ISO 13849-2 necessary	Yes
IEC 61508	
safety device type according to IEC 61508-2	Type A
Electrical Safety	
protection class IP on the front according to IEC 60529	IP20
touch protection on the front according to IEC 60529	finger-safe, for vertical contact from the front
Approvals Certificates	

General Product Approval







Confirmation



<u>KC</u>

General Product Approval

EMV

Test Certificates

Marine / Shipping





Type Test Certificates/Test Report Special Test Certificate





Marine / Shipping









Miscellaneous

other

other Railway Environment



Further information

Information on the packaging

https://support.industry.siemens.com/cs/ww/en/view/109813875

Information- and Downloadcenter (Catalogs, Brochures,...)

https://www.siemens.com/ic10

Industry Mall (Online ordering system)

https://mall.industry.siemens.com/mall/en/en/Catalog/product?mlfb=3RT2016-2AN21

Cax online generator

http://support.automation.siemens.com/WW/CAXorder/default.aspx?lang=en&mlfb=3RT2016-2AN21

 $Service \& Support \ (Manuals, \ Certificates, \ Characteristics, \ FAQs, ...)$

https://support.industry.siemens.com/cs/ww/en/ps/3RT2016-2AN21

 $Image\ database\ (product\ images,\ 2D\ dimension\ drawings,\ 3D\ models,\ device\ circuit\ diagrams,\ EPLAN\ macros,\ ...)$

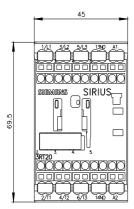
http://www.automation.siemens.com/bilddb/cax_de.aspx?mlfb=3RT2016-2AN21&lang=en

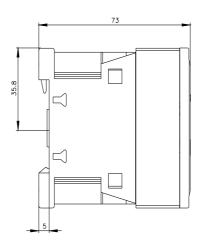
Characteristic: Tripping characteristics, I^2t , Let-through current

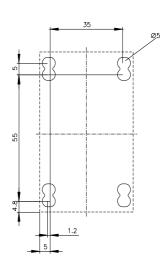
https://support.industry.siemens.com/cs/ww/en/ps/3RT2016-2AN21/char

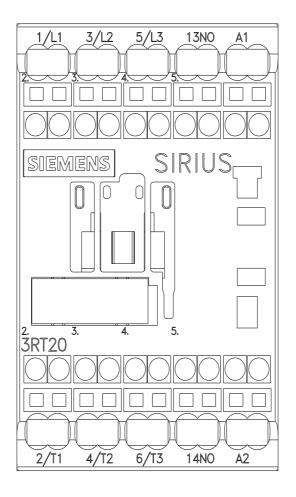
Further characteristics (e.g. electrical endurance, switching frequency)

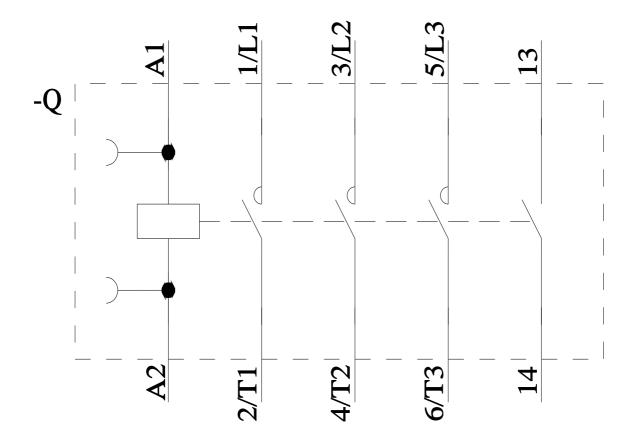
http://www.automation.siemens.com/bilddb/index.aspx?view=Search&mlfb=3RT2016-2AN21&objecttype=14&gridview=view1











last modified: 1/24/2025 🖸