SIEMENS

Data sheet 3RV2742-5AD10







product brand name	SIRIUS	
product designation	Circuit breaker	
design of the product	For system protection according to UL 489/CSA C22.2 No. 5	
product type designation	3RV2	
General technical data		
size of the circuit-breaker	S3	
product extension auxiliary switch	Yes	
power loss [W] for rated value of the current		
 at AC in hot operating state 	10 W	
 at AC in hot operating state per pole 	3.3 W	
insulation voltage with degree of pollution 3 at AC rated value	1 000 V	
surge voltage resistance rated value	8 kV	
shock resistance according to IEC 60068-2-27	25 g / 11 ms (rectangular impulse and sine pulse)	
mechanical service life (operating cycles)		
 of the main contacts typical 	25 000	
 of auxiliary contacts typical 	25 000	
electrical endurance (operating cycles) typical	25 000	
reference code according to IEC 81346-2	Q	
Substance Prohibitance (Date)	03/01/2017	
SVHC substance name	Lead - 7439-92-1	
Weight	2.206 kg	
Ambient conditions		
installation altitude at height above sea level maximum	2 000 m	
ambient temperature		
 during operation 	-20 +60 °C	
during storage	-50 +80 °C	
during transport	-50 +80 °C	
relative humidity during operation	10 95 %	
Environmental footprint		
global warming potential [CO2 eq] total	283.24 kg	
global warming potential [CO2 eq] during manufacturing	18.5 kg	
global warming potential [CO2 eq] during sales	1.24 kg	
global warming potential [CO2 eq] during operation	265 kg	
global warming potential [CO2 eq] after end of life	-1.5 kg	
Siemens Eco Profile (SEP)	Siemens EcoTech	
Main circuit		
number of poles for main current circuit	3	

operating voltage	
rated value	20 600 V
operating frequency rated value	50 60 Hz
operational current rated value	10 A
Protective and monitoring functions	
product function	
ground fault detection	No
phase failure detection	No
design of the overload release	thermal
maximum short-circuit current breaking capacity (Icu)	
at AC at 240 V rated value	100 kA
at AC at 400 V rated value	100 kA
at 480 AC Y/277 V according to UL 489 rated value at 480 V AC according to UL 480 rated value	65 kA
at 480 V AC according to UL 489 rated value	65 kA
operating short-circuit current breaking capacity (Ics) at AC • at 240 V rated value	100 kA
at 400 V rated value at 400 V rated value	50 kA
response value current of instantaneous short-circuit trip unit	150 A
Short-circuit protection	
product function short circuit protection	Yes
design of the short-circuit trip	magnetic
Installation/ mounting/ dimensions	
mounting position	any
fastening method	screw and snap-on mounting onto 35 mm DIN rail according to DIN EN 60715
height	170 mm
width	70 mm
depth	176 mm
required spacing	
 for grounded parts at 400 V 	
— downwards	90 mm
— upwards	90 mm
— at the side	10 mm
 for live parts at 400 V 	
— downwards	90 mm
— upwards	90 mm
— at the side	10 mm
Connections/ Terminals	
type of electrical connection	and the second s
• for main current circuit	screw-type terminals
arrangement of electrical connectors for main current circuit	Top and bottom
type of connectable conductor cross-sections	
• for main contacts	
— solid	2x (2.5 16 mm²)
— solid or stranded	2x (2,5 50 mm²), 1x (10 70 mm²)
 finely stranded with core end processing 	2x (2.5 35 mm²), 1x (2.5 50 mm²)
 finely stranded without core end processing 	2x (10 35 mm²), 1x (10 50 mm²)
• for AWG cables for main contacts	14 solid - only front clamping point
 for AWG cables for main contacts for box terminal using the front clamping point 	14 solid - only front clamping point
tightening torque	
for main contacts with screw-type terminals	4.5 6 N·m
design of screwdriver shaft	Hexagonal socket
size of the screwdriver tip	4 mm
design of the thread of the connection screw	MO
• for main contacts	M8
Safety related data	Ven
product function suitable for safety function	Yes
suitability for use • safety-related switching on	No
safety-related switching on safety-related switching OFF	Yes
- saicty-related switching Of I	100

service life maximum	10 a
test wear-related service life necessary	Yes
proportion of dangerous failures	
 with low demand rate according to SN 31920 	40 %
 with high demand rate according to SN 31920 	50 %
B10 value with high demand rate according to SN 31920	5 000
failure rate [FIT] with low demand rate according to SN 31920	50 FIT
ISO 13849	
device type according to ISO 13849-1	3
overdimensioning according to ISO 13849-2 necessary	Yes
IEC 61508	
safety device type according to IEC 61508-2	Type A
T1 value	
 for proof test interval or service life according to IEC 61508 	10 a
Electrical Safety	
protection class IP on the front according to IEC 60529	IP20
touch protection on the front according to IEC 60529	finger-safe, for vertical contact from the front
Display	
display version for switching status	Handle
Approvals Certificates	

General Product Approval



Confirmation







<u>KC</u>

General Product Approval

Test Certificates

Marine / Shipping

other



Special Test Certificate

Type Test Certificates/Test Report



Miscellaneous

Confirmation

other

Environment









Environmental Confirmations

Further information

Information on the packaging

https://support.industry.siemens.com/cs/ww/en/view/109813875

Information- and Downloadcenter (Catalogs, Brochures,...)

https://www.siemens.com/ic10

Industry Mall (Online ordering system)

https://mall.industry.siemens.com/mall/en/en/Catalog/product?mlfb=3RV2742-5AD10

Cax online generator

http://support.automation.siemens.com/WW/CAXorder/default.aspx?lang=en&mlfb=3RV2742-5AD10

Service&Support (Manuals, Certificates, Characteristics, FAQs,...)

https://support.industry.siemens.com/cs/ww/en/ps/3RV2742-5AD10

Image database (product images, 2D dimension drawings, 3D models, device circuit diagrams, EPLAN macros, ...)

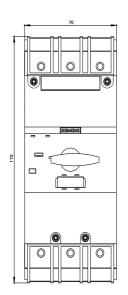
 $\underline{\text{http://www.automation.siemens.com/bilddb/cax_de.aspx?mlfb=3RV2742-5AD10\&lang=en}}$

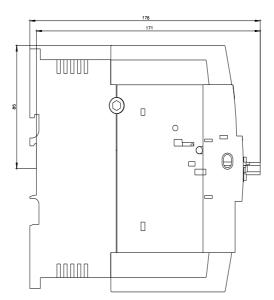
Characteristic: Tripping characteristics, I²t, Let-through current


https://support.industry.siemens.com/cs/ww/en/ps/3RV2742-5AD10/char

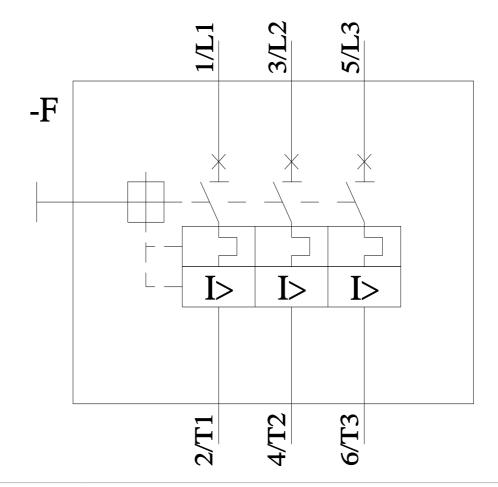
Further characteristics (e.g. electrical endurance, switching frequency)

http://www.automation.siemens.com/bilddb/index.aspx?view=Search&mlfb=3RV2742-5AD10&objecttype=14&gridview=view1









last modified: 11/6/2024 🖸

