3RT2016-2BB42-0CC0

Data sheet



power contactor, AC-3e/AC-3, 9 A, 4 kW / 400 V, 3-pole, 24 V DC, auxiliary contacts: 1 NC, spring-loaded terminal, size: S00, communication-capable

product brand name	SIRIUS
product designation	Power contactor
product type designation	3RT2
General technical data	
size of contactor	S00
product extension	
 function module for communication 	Yes
auxiliary switch	Yes
power loss [W] for rated value of the current	
 at AC in hot operating state 	0.9 W
 at AC in hot operating state per pole 	0.3 W
 without load current share typical 	4 W
type of calculation of power loss depending on pole	quadratic
insulation voltage	
 of main circuit with degree of pollution 3 rated value 	690 V
 of auxiliary circuit with degree of pollution 3 rated value 	690 V
surge voltage resistance	
 of main circuit rated value 	6 kV
of auxiliary circuit rated value	6 kV
maximum permissible voltage for protective separation between coil and main contacts according to EN 60947-1	400 V
shock resistance at rectangular impulse	
• at DC	6,7g / 5 ms, 4,2g / 10 ms
shock resistance with sine pulse	
• at DC	10,5g / 5 ms, 6,6g / 10 ms
mechanical service life (operating cycles)	
of contactor typical	30 000 000
 of the contactor with added electronically optimized auxiliary switch block typical 	5 000 000
 of the contactor with added auxiliary switch block typical 	10 000 000
reference code according to IEC 81346-2	Q
Substance Prohibitance (Date)	10/01/2009
SVHC substance name	Lead - 7439-92-1
Weight	0.316 kg
Ambient conditions	
installation altitude at height above sea level maximum	2 000 m
ambient temperature	
 during operation 	-25 +60 °C
during storage	-55 +80 °C
relative humidity minimum	10 %
relative humidity at 55 °C according to IEC 60068-2-30	95 %

Environmental Product Declaration(EPD) global warming potential [CO2 eq] total global warming potential [CO2 eq] during manufacturing global warming potential [CO2 eq] during aperation global warming potential [CO2 eq] during operation 152 kg global warming potential [CO2 eq] after end of life number of poles for main current circuit 3 number of Poles for main current circuit 3 number of NO contacts for main current circuit 3 number of NO contacts for main current e at AC-3 a rated value maximum e at AC-1 at 400 V at ambient temperature 40 °C rated value e at AC-1 e up to 690 V at ambient temperature 40 °C rated value e at AC-3 e at AC-5 e a
Environmental Product Declaration(EPD) global warming potential (CO2 eq) total global warming potential (CO2 eq) during manufacturing global warming potential (CO2 eq) during manufacturing global warming potential (CO2 eq) during operation 152 kg global warming potential (CO2 eq) after end of life -0.305 kg Main circuit number of Poles for main current circuit 3 number of NO contacts for main contacts operating voltage • at AC-3 rated value maximum 690 V • at AC-3 rated value maximum 690 V operational current • at AC-1 at 400 V at ambient temperature 40 °C rated value • at AC-1 — up to 690 V at ambient temperature 40 °C rated value • at AC-3 — at 400 V rated value • at AC-3 — at 400 V rated value — at 500 V rated value • at AC-3 — at 400 V rated value • at AC-3e — at 400 V rated value • at AC-3e — at 400 V rated value • at AC-3e — at 400 V rated value • at AC-3e — at 400 V rated value • at AC-4 at 400 V rated value — at 500 V rated value — at 500 V rated value — at 690 V rated value • at AC-5 by to 100 V rated value • at AC-6 at 400 V rated value — at AC-8a — up to 230 V for current peak value n=20 rated value — up to 500 V for current peak value n=20 rated value — up to 500 V for current peak value n=20 rated value • at AC-6a — up to 230 V for current peak value n=20 rated value • at AC-6a — up to 500 V for current peak value n=20 rated value • at AC-6a — up to 230 V for current peak value n=20 rated value • at AC-6a — up to 230 V for current peak value n=20 rated value • at AC-6a — up to 500 V for current peak value n=20 rated value • at AC-6a — up to 500 V for current peak value n=20 rated value • at AC-6a — up to 230 V for current peak value n=20 rated value
global warming potential (CO2 eq) total global warming potential (CO2 eq) during manufacturing global warming potential (CO2 eq) during operation global warming potential (CO2 eq) during operation global warming potential (CO2 eq) after end of life -0.305 kg
global warming potential [CO2 eq] during manufacturing global warming potential [CO2 eq] during operation 152 kg global warming potential [CO2 eq] after end of life -0.305 kg Main circuit number of poles for main current circuit 3 number of NO contacts for main contacts 3 operating voitage • at AC-3 rated value maximum 690 V • at AC-3 rated value maximum 690 V operational current • at AC-1 at 400 V at ambient temperature 40 °C rated value - up to 690 V at ambient temperature 40 °C rated value - up to 690 V at ambient temperature 40 °C rated value - up to 690 V at ambient temperature 60 °C rated value - up to 690 V at ambient temperature 60 °C rated value - at AC-3 - at 400 V rated value - at 500 V rated value - at 400 V rated value - at 500 V rated value - at 500 V rated value - at 500 V rated value - at 690 V rated value - at 690 V rated value - at 600 V ra
global warming potential [CO2 eq] during operation 152 kg global warming potential (CO2 eq) after end of life -0.305 kg Main circuit 3 number of poles for main current circuit 3 number of NO contacts for main contacts 3 operating voltage 4
global warming potential [CO2 eq] after end of life
mumber of poles for main current circuit number of NO contacts for main contacts operating voltage • at AC-3 rated value maximum • at AC-3 rated value maximum operational current • at AC-1 at 400 V at ambient temperature 40 °C rated value • at AC-1 — up to 690 V at ambient temperature 40 °C rated value — up to 690 V at ambient temperature 60 °C rated value — up to 690 V at ambient temperature 60 °C rated value — up to 690 V at ambient temperature 60 °C rated value — at AC-3 — at 400 V rated value • at AC-3 — at 400 V rated value — at 590 V rated value — at 590 V rated value — at 500 V rated value — at 690 V rated value 5 A • at AC-5a up to 690 V rated value — up to 230 V for current peak value n=20 rated value — up to 500 V for current peak value n=20 rated value — up to 690 V for current peak value n=20 rated value • at AC-6a — up to 230 V for current peak value n=20 rated value • at AC-6a — up to 230 V for current peak value n=20 rated value • at AC-6a — up to 230 V for current peak value n=30 rated value • at AC-6a — up to 230 V for current peak value n=30 rated value • at AC-6a — up to 230 V for current peak value n=30 rated value • at AC-6a — up to 230 V for current peak value n=30 rated value • at AC-6a — up to 230 V for current peak value n=30 rated value • at AC-6a — up to 230 V for current peak value n=30 rated value • at AC-6a — up to 230 V for current peak value n=30 rated value • at AC-6a — up to 230 V for current peak value n=30 rated value
number of poles for main current circuit 3 number of NO contacts for main contacts 3 operating voltage e at AC-3 rated value maximum 690 V • at AC-3 rated value maximum 690 V operational current • at AC-1 at 400 V at ambient temperature 40 °C rated value 22 A • at AC-1 — up to 690 V at ambient temperature 40 °C rated value 22 A — up to 690 V at ambient temperature 60 °C rated value 20 A • at AC-3 — at 400 V rated value 9 A — at 400 V rated value 9 A — at 400 V rated value 6.7 A • at AC-3e — at 400 V rated value 9 A — at 400 V rated value 9 A — at 400 V rated value 9 A — at 500 V rated value 9.7 A — at 500 V rated value 8.5 A • at AC-5a up to 690 V rated value 8.5 A • at AC-5a up to 690 V rated value 7.4 A • at AC-5a up to 690 V rated value 5.3 A — up to 230 V for current peak value n=20 rated value 5.3 A — up to 690 V for current peak value n=20 rated value 5.3 A —
number of NO contacts for main contacts operating voltage • at AC-3 rated value maximum • at AC-3 rated value maximum • at AC-3 rated value maximum • at AC-1 at 400 V at ambient temperature 40 °C rated value • at AC-1 — up to 690 V at ambient temperature 40 °C rated value — up to 690 V at ambient temperature 40 °C rated value — up to 690 V at ambient temperature 60 °C rated value — up to 690 V at ambient temperature 60 °C rated value — at 500 V rated value — at 500 V rated value — at 690 V rated value — at 690 V rated value — at 500 V rated value — at 500 V rated value — at 690 V rated value — at 690 V rated value — at 690 V rated value — at 600 V rated value 5.3 A • at AC-6a — up to 230 V for current peak value n=20 rated value — up to 690 V for current peak value n=20 rated value — up to 690 V for current peak value n=20 rated value — up to 690 V for current peak value n=20 rated value — up to 690 V for current peak value n=20 rated value — up to 690 V for current peak value n=20 rated value — up to 690 V for current peak value n=20 rated value — up to 690 V for current peak value n=20 rated value — up to 690 V for current peak value n=20 rated value • at AC-6a — up to 230 V for current peak value n=20 rated value • at AC-6a — up to 230 V for current peak value n=30 rated value • at AC-6a — up to 230 V for current peak value n=30 rated value • at AC-6a — up to 230 V for current peak value n=30 rated value
at AC-3 rated value maximum at AC-3e rated value maximum operational current at AC-1 at 400 V at ambient temperature 40 °C rated value at AC-1 — up to 690 V at ambient temperature 40 °C rated value — up to 690 V at ambient temperature 40 °C rated value — up to 690 V at ambient temperature 60 °C rated value — up to 690 V at ambient temperature 60 °C rated value — at 400 V rated value — at 500 V rated value — at 500 V rated value — at 400 V rated value — at 400 V rated value — at 500 V rated value — at 690 V rated value 5.5 A at AC-5a up to 690 V rated value at AC-5b up to 400 V rated value at AC-6a — up to 400 V for current peak value n=20 rated value — up to 690 V for current peak value n=20 rated value — up to 690 V for current peak value n=20 rated value — up to 690 V for current peak value n=20 rated value — up to 690 V for current peak value n=20 rated value — up to 690 V for current peak value n=20 rated value — up to 690 V for current peak value n=20 rated value — up to 690 V for current peak value n=20 rated value — up to 690 V for current peak value n=20 rated value — up to 690 V for current peak value n=20 rated value — up to 690 V for current peak value n=20 rated value 4 at AC-6a — up to 690 V for current peak value n=20 rated value 5.3 A 5.3 A 6 at AC-6a — up to 200 V for current peak value n=20 rated value 5.3 A 5.3 A 5.3 A 5.3 A
at AC-3e rated value maximum at AC-1 at 400 V at ambient temperature 40 °C rated value at AC-1 — up to 690 V at ambient temperature 40 °C rated value — up to 690 V at ambient temperature 40 °C rated value — up to 690 V at ambient temperature 60 °C rated value — up to 690 V at ambient temperature 60 °C rated value — at 690 V rated value — at 400 V rated value — at 500 V rated value — at 690 V rated value — at 400 V rated value — at 690 V rated value — at AC-3e — at 400 V rated value — at 690 V rated value 5.7 A at AC-5a up to 690 V rated value at AC-5a up to 690 V rated value at AC-5b up to 400 V rated value at AC-6a — up to 230 V for current peak value n=20 rated value — up to 500 V for current peak value n=20 rated value — up to 690 V for current peak value n=20 rated value at AC-6a — up to 500 V for current peak value n=20 rated value 5.3 A — up to 690 V for current peak value n=20 rated value 5.3 A — up to 690 V for current peak value n=20 rated value 5.3 A — up to 500 V for current peak value n=20 rated value 5.3 A — up to 690 V for current peak value n=20 rated value 5.4
operational current at AC-1 at 400 V at ambient temperature 40 °C rated value at AC-1 — up to 690 V at ambient temperature 40 °C rated value — up to 690 V at ambient temperature 60 °C rated value — up to 690 V at ambient temperature 60 °C rated value at AC-3 — at 400 V rated value — at 500 V rated value — at 690 V rated value — at 690 V rated value — at 690 V rated value — at 400 V rated value — at 400 V rated value — at 500 V rated value — at 500 V rated value — at 500 V rated value — at 690 V rated value — at 690 V rated value — at 690 V rated value — at AC-3e — at 400 V rated value — at AC-5a up to 690 V rated value at AC-5a up to 690 V rated value — at AC-6a — up to 230 V for current peak value n=20 rated value — up to 690 V for current peak value n=20 rated value — up to 690 V for current peak value n=20 rated value — up to 690 V for current peak value n=20 rated value — up to 690 V for current peak value n=20 rated value — up to 690 V for current peak value n=20 rated value at AC-6a — up to 230 V for current peak value n=20 rated value at AC-6a — up to 230 V for current peak value n=20 rated value 3.5 A
at AC-1 at 400 V at ambient temperature 40 °C rated value at AC-1 — up to 690 V at ambient temperature 40 °C rated value — up to 690 V at ambient temperature 60 °C rated value at AC-3 — at 400 V rated value — at 500 V rated value — at 690 V rated value — at 690 V rated value — at 400 V rated value — at 500 V rated value — at 690 V rated value — at AC-3 au pto 690 V rated value at AC-5 au pto 690 V rated value — up to 230 V for current peak value n=20 rated value — up to 500 V for current peak value n=20 rated value — up to 690 V for current peak value n=20 rated value — up to 690 V for current peak value n=20 rated value — up to 690 V for current peak value n=20 rated value — up to 690 V for current peak value n=20 rated value — up to 690 V for current peak value n=20 rated value — up to 690 V for current peak value n=20 rated value — up to 690 V for current peak value n=20 rated value — up to 690 V for current peak value n=30 rated value 3.5 A
value • at AC-1 — up to 690 V at ambient temperature 40 °C rated value — up to 690 V at ambient temperature 60 °C rated value • at AC-3 — at 400 V rated value • at 500 V rated value • at AC-3e — at 400 V rated value • at AC-3e — at 400 V rated value • at AC-3e — at 690 V rated value 9 A — at 500 V rated value 9 A — at 690 V rated value 6.7 A • at AC-4 at 400 V rated value • at AC-5a up to 690 V rated value • at AC-5a up to 690 V rated value • at AC-6a — up to 230 V for current peak value n=20 rated value — up to 690 V for current peak value n=20 rated value • at AC-6a — up to 230 V for current peak value n=20 rated value • at AC-6a — up to 230 V for current peak value n=20 rated value 5 A • at AC-6a — up to 230 V for current peak value n=20 rated value 5 A
- up to 690 V at ambient temperature 40 °C rated value - up to 690 V at ambient temperature 60 °C rated value • at AC-3 - at 400 V rated value - at 500 V rated value - at 690 V rated value • at AC-3e - at 400 V rated value - at 500 V rated value - at 690 V rated value - at AC-5a up to 690 V rated value - at AC-5b up to 400 V rated value - at AC-6a - up to 230 V for current peak value n=20 rated value - up to 500 V for current peak value n=20 rated value - up to 690 V for current peak value n=20 rated value - up to 690 V for current peak value n=20 rated value - up to 690 V for current peak value n=20 rated value - up to 690 V for current peak value n=20 rated value - up to 690 V for current peak value n=20 rated value - up to 690 V for current peak value n=20 rated value - at AC-6a - up to 230 V for current peak value n=20 rated value - at AC-6a - up to 230 V for current peak value n=30 rated value - 3.5 A
• at AC-3 — at 400 V rated value — at 500 V rated value 7.7 A — at 690 V rated value 6.7 A • at AC-3e — at 400 V rated value 9 A — at 500 V rated value 9 A — at 500 V rated value 7.7 A — at 690 V rated value 9 A — at 690 V rated value 6.7 A • at AC-4 at 400 V rated value 8.5 A • at AC-5a up to 690 V rated value 9 at AC-5b up to 400 V rated value 19.4 A • at AC-6a — up to 230 V for current peak value n=20 rated value 9 A 7.4 A • at AC-6a — up to 500 V for current peak value n=20 rated value 5.3 A — up to 690 V for current peak value n=20 rated value 5.3 A — up to 690 V for current peak value n=20 rated value 5.3 A — up to 690 V for current peak value n=20 rated value 5.3 A — up to 690 V for current peak value n=20 rated value 5.3 A — up to 690 V for current peak value n=20 rated value 5.3 A • at AC-6a — up to 230 V for current peak value n=20 rated value 5.3 A
- at 500 V rated value 7.7 A - at 690 V rated value 6.7 A • at AC-3e - at 400 V rated value 9 A - at 500 V rated value 9 A - at 500 V rated value 9 A - at 500 V rated value 7.7 A - at 690 V rated value 6.7 A • at AC-4 at 400 V rated value 8.5 A • at AC-5a up to 690 V rated value 19.4 A • at AC-5b up to 400 V rated value 7.4 A • at AC-6a - up to 230 V for current peak value n=20 rated value 5.3 A - up to 500 V for current peak value n=20 rated value 5.3 A - up to 690 V for current peak value n=20 rated value 5.3 A - up to 690 V for current peak value n=20 rated value 5.3 A - up to 690 V for current peak value n=20 rated value 5.3 A - up to 690 V for current peak value n=20 rated value 5.3 A - up to 690 V for current peak value n=20 rated value 5.3 A - up to 690 V for current peak value n=20 rated value 5.3 A - up to 690 V for current peak value n=30 rated value 5.3 A - up to 690 V for current peak value n=30 rated value 5.3 A
- at 500 V rated value - at 690 V rated value 6.7 A • at AC-3e - at 400 V rated value 9 A - at 500 V rated value 7.7 A - at 690 V rated value 8.5 A • at AC-4 at 400 V rated value 19.4 A • at AC-5 up to 690 V rated value 19.4 A • at AC-6a - up to 230 V for current peak value n=20 rated value - up to 500 V for current peak value n=20 rated value - up to 690 V for current peak value n=20 rated value - up to 690 V for current peak value n=20 rated value - up to 690 V for current peak value n=20 rated value - up to 690 V for current peak value n=20 rated value - up to 690 V for current peak value n=20 rated value - up to 690 V for current peak value n=20 rated value - up to 690 V for current peak value n=30 rated value - at AC-6a - up to 230 V for current peak value n=30 rated value - 3.5 A
 at 690 V rated value at AC-3e at 400 V rated value at 500 V rated value at 690 V rated value at AC-4 at 400 V rated value at AC-5a up to 690 V rated value at AC-5a up to 690 V rated value at AC-5b up to 400 V rated value at AC-6a up to 230 V for current peak value n=20 rated value - up to 500 V for current peak value n=20 rated value - up to 690 V for current peak value n=20 rated value - at AC-6a - up to 690 V for current peak value n=20 rated value - at AC-6a - up to 230 V for current peak value n=30 rated value - 3.5 A
 at AC-3e — at 400 V rated value — at 500 V rated value — at 690 V rated value — at 690 V rated value — at AC-4 at 400 V rated value 8.5 A • at AC-5a up to 690 V rated value • at AC-5b up to 400 V rated value • at AC-6a — up to 230 V for current peak value n=20 rated value — up to 500 V for current peak value n=20 rated value — up to 690 V for current peak value n=20 rated value 5.3 A — up to 690 V for current peak value n=20 rated value 5.3 A — up to 690 V for current peak value n=20 rated value 5.3 A — up to 690 V for current peak value n=20 rated value 5.3 A • at AC-6a — up to 230 V for current peak value n=30 rated value 3.5 A
- at 400 V rated value - at 500 V rated value 7.7 A - at 690 V rated value 6.7 A • at AC-4 at 400 V rated value 8.5 A • at AC-5a up to 690 V rated value 19.4 A • at AC-6a - up to 230 V for current peak value n=20 rated value - up to 500 V for current peak value n=20 rated value - up to 690 V for current peak value n=20 rated value - up to 690 V for current peak value n=20 rated value - up to 690 V for current peak value n=20 rated value - up to 690 V for current peak value n=20 rated value 3.5 A • at AC-6a - up to 230 V for current peak value n=30 rated value 3.5 A
- at 500 V rated value - at 690 V rated value 6.7 A • at AC-4 at 400 V rated value 8.5 A • at AC-5a up to 690 V rated value 19.4 A • at AC-6a - up to 230 V for current peak value n=20 rated value - up to 500 V for current peak value n=20 rated value - up to 690 V for current peak value n=20 rated value - up to 690 V for current peak value n=20 rated value - up to 690 V for current peak value n=20 rated value - up to 690 V for current peak value n=20 rated value - up to 230 V for current peak value n=20 rated value - up to 690 V for current peak value n=20 rated value - up to 230 V for current peak value n=30 rated value - up to 230 V for current peak value n=30 rated value - up to 230 V for current peak value n=30 rated value - up to 230 V for current peak value n=30 rated value - up to 230 V for current peak value n=30 rated value - up to 230 V for current peak value n=30 rated value - up to 230 V for current peak value n=30 rated value - up to 230 V for current peak value n=30 rated value
 at 690 V rated value at AC-4 at 400 V rated value at AC-5a up to 690 V rated value at AC-5b up to 400 V rated value at AC-6a up to 230 V for current peak value n=20 rated value up to 400 V for current peak value n=20 rated value up to 500 V for current peak value n=20 rated value at AC-6a up to 690 V for current peak value n=20 rated value 3.3 A up to 690 V for current peak value n=20 rated value 5.3 A up to 690 V for current peak value n=20 rated value 3.5 A
 at AC-4 at 400 V rated value at AC-5a up to 690 V rated value at AC-5b up to 400 V rated value at AC-6a up to 230 V for current peak value n=20 rated value up to 400 V for current peak value n=20 rated value up to 500 V for current peak value n=20 rated value up to 690 V for current peak value n=20 rated value 3 A up to 690 V for current peak value n=20 rated value 5 A at AC-6a up to 230 V for current peak value n=30 rated value 3.5 A
 at AC-5a up to 690 V rated value at AC-5b up to 400 V rated value at AC-6a up to 230 V for current peak value n=20 rated value up to 400 V for current peak value n=20 rated value up to 500 V for current peak value n=20 rated value up to 690 V for current peak value n=20 rated value 5.3 A up to 690 V for current peak value n=20 rated value 5 A at AC-6a up to 230 V for current peak value n=30 rated value 3.5 A
 at AC-5b up to 400 V rated value at AC-6a up to 230 V for current peak value n=20 rated value up to 400 V for current peak value n=20 rated value 3.3 A up to 500 V for current peak value n=20 rated value 3.3 A up to 690 V for current peak value n=20 rated value A at AC-6a up to 230 V for current peak value n=30 rated value 3.5 A
 at AC-6a — up to 230 V for current peak value n=20 rated value — up to 400 V for current peak value n=20 rated value — up to 500 V for current peak value n=20 rated value — up to 690 V for current peak value n=20 rated value 5.3 A — up to 690 V for current peak value n=20 rated value 5 A at AC-6a — up to 230 V for current peak value n=30 rated value 3.5 A
 up to 230 V for current peak value n=20 rated value up to 400 V for current peak value n=20 rated value 3.3 A up to 500 V for current peak value n=20 rated value 3.3 A up to 690 V for current peak value n=20 rated value A at AC-6a up to 230 V for current peak value n=30 rated value 3.5 A
 up to 400 V for current peak value n=20 rated value up to 500 V for current peak value n=20 rated value 3.3 A up to 690 V for current peak value n=20 rated value A at AC-6a up to 230 V for current peak value n=30 rated value 3.5 A
 — up to 500 V for current peak value n=20 rated value — up to 690 V for current peak value n=20 rated value 5.3 A 5 A at AC-6a — up to 230 V for current peak value n=30 rated value 3.5 A
 — up to 690 V for current peak value n=20 rated value 5 A at AC-6a — up to 230 V for current peak value n=30 rated value 3.5 A
— up to 230 V for current peak value n=30 rated value 3.5 A
— up to 500 V for current peak value n=30 rated value 3.6 A
— up to 690 V for current peak value n=30 rated value 3.3 A
minimum cross-section in main circuit at maximum AC-1 rated value 4 mm²
operational current for approx. 200000 operating cycles at AC-4
• at 400 V rated value 4.1 A
• at 690 V rated value 3.3 A
operational current
• at 1 current path at DC-1
 — at 24 V rated value — at 60 V rated value 20 A 20 A
— at 50 V rated value 20 A — at 110 V rated value 2.1 A
— at 220 V rated value 2.1 A — at 220 V rated value 0.8 A
— at 440 V rated value 0.6 A
— at 600 V rated value 0.6 A
• with 2 current paths in series at DC-1
— at 24 V rated value 20 A
— at 60 V rated value 20 A
— at 110 V rated value 12 A
— at 220 V rated value 1.6 A
— at 440 V rated value 0.8 A

— at 600 V rated value	0.7 A
 with 3 current paths in series at DC-1 	
— at 24 V rated value	20 A
— at 60 V rated value	20 A
— at 110 V rated value	20 A
— at 220 V rated value	20 A
— at 440 V rated value	1.3 A
— at 600 V rated value	1 A
 at 1 current path at DC-3 at DC-5 	
— at 24 V rated value	20 A
— at 60 V rated value	0.5 A
— at 110 V rated value	0.15 A
 with 2 current paths in series at DC-3 at DC-5 	
— at 24 V rated value	20 A
— at 60 V rated value	5 A
— at 110 V rated value	0.35 A
 with 3 current paths in series at DC-3 at DC-5 	
— at 24 V rated value	20 A
— at 60 V rated value	20 A
— at 110 V rated value	20 A
— at 220 V rated value	1.5 A
— at 440 V rated value	0.2 A
— at 600 V rated value	0.2 A
operating power	
• at AC-3	
— at 230 V rated value	2.2 kW
— at 400 V rated value	4 kW
— at 500 V rated value	4 kW
— at 690 V rated value	5.5 kW
• at AC-3e	
— at 230 V rated value	2.2 kW
— at 400 V rated value	4 kW
— at 500 V rated value	4 kW
— at 690 V rated value	5.5 kW
operating power for approx. 200000 operating cycles at AC-	
at 400 V rated value	2 kW
at 690 V rated value	2.5 kW
operating apparent power at AC-6a	2.0 (())
up to 230 V for current peak value n=20 rated value	2 kVA
• up to 400 V for current peak value n=20 rated value	3.6 kVA
• up to 500 V for current peak value n=20 rated value	4.6 kVA
• up to 690 V for current peak value n=20 rated value	5.9 kVA
operating apparent power at AC-6a	
up to 230 V for current peak value n=30 rated value	1.3 kVA
• up to 400 V for current peak value n=30 rated value	2.4 kVA
• up to 500 V for current peak value n=30 rated value	3.1 kVA
• up to 690 V for current peak value n=30 rated value	4 kVA
short-time withstand current in cold operating state up to	
40 °C	
 limited to 1 s switching at zero current maximum 	155 A; Use minimum cross-section acc. to AC-1 rated value
 limited to 5 s switching at zero current maximum 	111 A; Use minimum cross-section acc. to AC-1 rated value
 limited to 10 s switching at zero current maximum 	86 A; Use minimum cross-section acc. to AC-1 rated value
 limited to 30 s switching at zero current maximum 	66 A; Use minimum cross-section acc. to AC-1 rated value
limited to 60 s switching at zero current maximum	55 A; Use minimum cross-section acc. to AC-1 rated value
no-load switching frequency	
• at DC	10 000 1/h
operating frequency	
• at AC-1 maximum	1 000 1/h
• at AC-2 maximum	750 1/h
• at AC-3 maximum	750 1/h

at AC-3e maximum	750 1/h
at AC-3e maximum at AC-4 maximum	250 1/h
at AC-4 maximum Control circuit/ Control	200 1/11
	D0
type of voltage of the control supply voltage	DC
control supply voltage at DC rated value	24 V
operating range factor control supply voltage rated value of magnet coil at DC	
initial value	0.8
• full-scale value	1.1
closing power of magnet coil at DC	4 W
holding power of magnet coil at DC	4 W
closing delay	
• at DC	30 100 ms
opening delay	
• at DC	7 13 ms
arcing time	10 15 ms
control version of the switch operating mechanism	Standard A1 - A2, optionally via function module
Auxiliary circuit	
number of NC contacts for auxiliary contacts instantaneous contact	1
operational current at AC-12 maximum	10 A
operational current at AC-12 maximum	IVA
at 230 V rated value	10 A
at 400 V rated value	3 A
at 500 V rated value at 500 V rated value	2 A
at 690 V rated value at 690 V rated value	1A
operational current at DC-12	
at 24 V rated value	10 A
at 48 V rated value	6 A
at 60 V rated value	6 A
at 110 V rated value	3 A
at 125 V rated value	2 A
at 220 V rated value	1 A
at 600 V rated value	0.15 A
operational current at DC-13	
at 24 V rated value	10 A
at 48 V rated value	2 A
at 60 V rated value	2 A
• at 110 V rated value	1 A
• at 125 V rated value	0.9 A
• at 220 V rated value	0.3 A
at 600 V rated value	0.1 A
design of the miniature circuit breaker for short-circuit protection of the auxiliary circuit up to 230 V	C characteristic: 10 A; 0.4 kA
contact reliability of auxiliary contacts	1 faulty switching per 100 million (17 V, 1 mA)
UL/CSA ratings	
full-load current (FLA) for 3-phase AC motor	
• at 480 V rated value	7.6 A
at 600 V rated value	9 A
yielded mechanical performance [hp]	
 for single-phase AC motor 	
— at 110/120 V rated value	0.33 hp
— at 230 V rated value	1 hp
• for 3-phase AC motor	
— at 200/208 V rated value	2 hp
— at 220/230 V rated value	3 hp
— at 460/480 V rated value	5 hp
— at 575/600 V rated value	7.5 hp
contact rating of auxiliary contacts according to UL	A600 / Q600
Short-circuit protection	
design of the fuse link	

• for short-circuit protection of the main circuit	
 — with type of coordination 1 required 	gG: 35A (690V,100kA), aM: 20A (690V,100kA), BS88: 35A (415V,80kA)
 — with type of assignment 2 required 	gG: 20A (690V,100kA), aM: 16A (690V, 100kA), BS88: 20A (415V, 80kA)
for short-circuit protection of the auxiliary switch required	gG: 10 A (500 V, 1 kA)
Installation/ mounting/ dimensions	
mounting position	+/-180° rotation possible on vertical mounting surface; can be tilted forward and backward by +/- 22.5° on vertical mounting surface
fastening method side-by-side mounting	Yes
fastening method	screw and snap-on mounting onto 35 mm DIN rail according to DIN EN 60715
height	70 mm
width	45 mm
depth	73 mm
required spacing	
with side-by-side mounting	40
— forwards	10 mm
— upwards	10 mm
— downwards	10 mm
— at the side	0 mm
• for grounded parts	
— forwards	10 mm
— upwards	10 mm
— at the side	6 mm
— downwards	10 mm
• for live parts	
— forwards	10 mm
— upwards	10 mm
— downwards	10 mm
— at the side	6 mm
Connections/ Terminals	
type of electrical connection	
for main current circuit	spring-loaded terminals
 for auxiliary and control circuit 	spring-loaded terminals
 at contactor for auxiliary contacts 	Spring-type terminals
of magnet coil	Spring-type terminals
type of connectable conductor cross-sections	
for main contacts	
— solid	2x (0.5 4 mm²)
— solid or stranded	2x (0,5 4 mm²)
 finely stranded with core end processing 	2x (0.5 2.5 mm²)
 finely stranded without core end processing 	2x (0.5 2.5 mm²)
• for AWG cables for main contacts	2x (20 12)
connectable conductor cross-section for main contacts	
• solid	0.5 4 mm²
• stranded	0.5 4 mm²
 finely stranded with core end processing 	0.5 2.5 mm²
• finely stranded without core end processing	0.5 2.5 mm²
connectable conductor cross-section for auxiliary contacts	
solid or stranded	0.5 4 mm²
 finely stranded with core end processing 	0.5 2.5 mm²
finely stranded without core end processing	0.5 2.5 mm²
type of connectable conductor cross-sections	
for auxiliary contacts	
— solid or stranded	2x (0,5 4 mm²)
 finely stranded with core end processing 	2x (0.5 2.5 mm²)
finely stranded without core end processing	2x (0.5 2.5 mm²)
for AWG cables for auxiliary contacts	2x (20 12)
AWG number as coded connectable conductor cross section	
• for main contacts	
	20 12
• for auxiliary contacts	20 12 20 12

product function	
 mirror contact according to IEC 60947-4-1 	Yes
 positively driven operation according to IEC 60947-5-1 	No
suitable for safety function	Yes
suitability for use safety-related switching OFF	Yes
service life maximum	20 a
test wear-related service life necessary	Yes
proportion of dangerous failures	
 with low demand rate according to SN 31920 	40 %
 with high demand rate according to SN 31920 	73 %
B10 value with high demand rate according to SN 31920	1 000 000
failure rate [FIT] with low demand rate according to SN 31920	100 FIT
ISO 13849	
device type according to ISO 13849-1	3
overdimensioning according to ISO 13849-2 necessary	Yes
IEC 61508	
safety device type according to IEC 61508-2	Type A
Electrical Safety	
protection class IP on the front according to IEC 60529	IP20
touch protection on the front according to IEC 60529	finger-safe, for vertical contact from the front
Approvals Certificates	
General Product Approval	







Confirmation



<u>KC</u>

General Product Approval

EMV

Test Certificates

Marine / Shipping





Special Test Certificate Type Test Certificates/Test Report





Marine / Shipping











Miscellaneous

other

other

LRS

Railway

Dangerous goods

Environment

Confirmation

Special Test Certificate

Transport Information



Environmental Confirmations

Further information

Information on the packaging

https://support.industry.siemens.com/cs/ww/en/view/109813875

Information- and Downloadcenter (Catalogs, Brochures,...)

https://www.siemens.com/ic10

Industry Mall (Online ordering system)

https://mall.industry.siemens.com/mall/en/en/Catalog/product?mlfb=3RT2016-2BB42-0CC0

Cax online generator

 $\underline{\text{http://support.automation.siemens.com/WW/CAXorder/default.aspx?lang=en\&mlfb=3RT2016-2BB42-0CC0}$

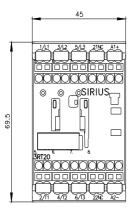
Service&Support (Manuals, Certificates, Characteristics, FAQs,...)

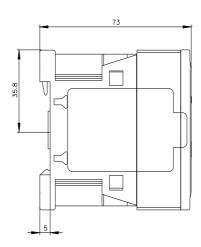
https://support.industry.siemens.com/cs/ww/en/ps/3RT2016-2BB42-0CC0

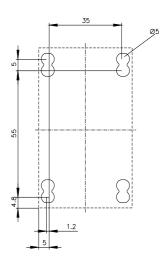
 $Image\ database\ (product\ images,\ 2D\ dimension\ drawings,\ 3D\ models,\ device\ circuit\ diagrams,\ EPLAN\ macros,\ ...)$

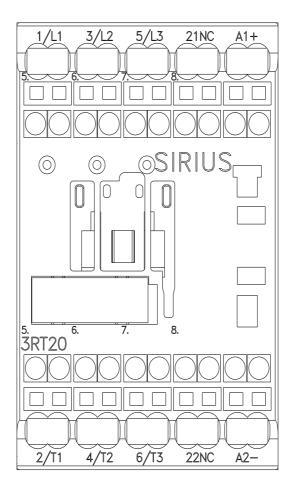
Characteristic: Tripping characteristics, I²t, Let-through current https://support.industry.siemens.com/cs/ww/en/ps/3RT2016-2BB42-0CC0/char

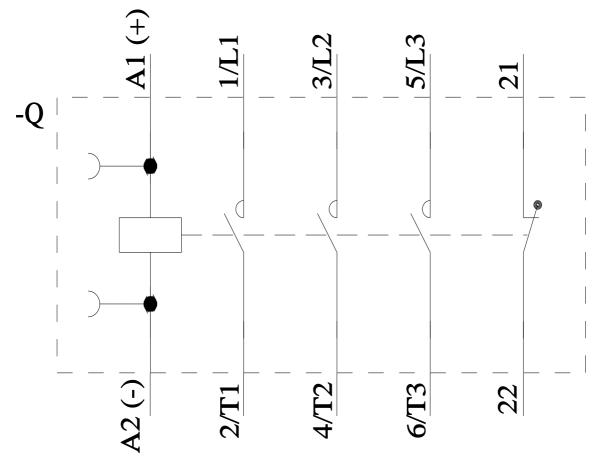
Further characteristics (e.g. electrical endurance, switching frequency)
http://www.automation.siemens.com/bilddb/index.aspx?view=Search&mlfb=3RT2016-2BB42-0CC0&objecttype=14&gridview=view1











last modified: 1/24/2025 🖸